

Table of Content

1.	The Brand	
2.	Mnemonic	
3.	Vertical logo & colours	
4.	The logo size	
5.	Horizontal logo & colours	
6.	The logo size	
7.	Be Assured Guideline & Usage	
8.	The logo & colour	
9.	Font	
10.	Brand Journey	

Stage 1 11. Mobile App 12. Website 13. Improper Usage Stage 2 14. Mobile App Landing Page 15. Website/ Net Banking Landing Page 16. Improper Usage 17. Mobile App Landing Page 18. Website/ Net Banking Landing Page 19. Improper Usage Stage 3 Mobile Confirmation Page 20. Online receipt 21. 22. Receipt 23. Paper receipt

Other Services

24. Queries

25. Service Complaint

26. Complaint Status

Partner Collaterals

27. Poster

28. Logo Usage


29. Flanges

30. Stickers

31. PPT Slides

32. Poster

33. Logo Usage



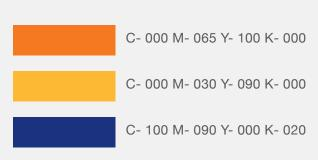
Mnemonic

The Bs of Bharat BillPay come together to form the Bharat BillPay logo unit. The P is placed on top of an uppercase B to create a simple, yet clever mnemonic that creates a unique property for the brand which is easily identifiable. Together, the new B mnemonic stands for the best solution there is for bill payments.

Vertical Bharat BillPay Logo & Colours

The primary colours used for the Bharat BillPay logo have been taken from the NPCI colour palette. The 2 shades of orange bring an element of the future and freshness to this new solution for bill payments, while the blue represents the technology that powers the Bharat BillPay platform.













The Logo Size

The Bharat BillPay logo can be used in multiple sizes but the size cannot be lesser than 20mm in height as shown here.













The Logo Size

The Bharat BillPay logo should have a muinimum clear space of letter 'B' of the word 'Bharat' on all sides. The clear space around the logo should be increased in the multiples of the letter 'B'.



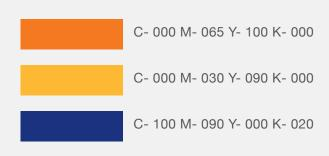


C - 00 M-65 Y-100 K-00 C - 00 M-30 Y-90 K-00 C - 100 M-90 Y-0 K-20

Horizontal Bharat BillPay Logo & Colours

This logo can only be used incase the usage of vertical Bharat BillPay logo is limited in the available space.











The Logo Size

The Bharat BillPay logo can be used in multiple sizes but the size cannot be lesser than 20mm as shown here.











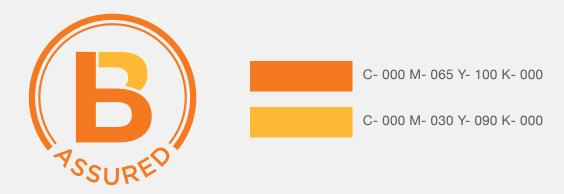




B ASSURED LOGO GUIDELINE AND USAGE

The Logo & Colours

The primary colours used for the B Assured logo have been taken from the Bharat BillPay colour palette. The 2 shades of orange bring an element of the future and freshness to this new solution for bill payments.









Font

The official typeface for Bharat BillPay is Helvetica and the Helvetica family. The Helvetica font is designed for easy reading and offers a clean and sharp typeface, much like the ease and simplicity that Bharat BillPay brings to bill payments.

Helvetica Neue - Italic

ABCDEFGHIJKLMNOPQRSTUVWXYZ abcdefghijklmnopqrstuvwxyz 1234567890

HelveticaEXT - Normal

ABCDEFGHIJKLMNOPQRSTUVWXYZ abcdefghijklmnopqrstuvwxyz 1234567890 Helvetica Neue - Light

ABCDEFGHIJKLMNOPQRSTUVWXYZ abcdefghijklmnopqrstuvwxyz 1234567890

Helvetica Neue - Regular

ABCDEFGHIJKLMNOPQRSTUVWXYZ abcdefghijklmnopqrstuvwxyz 1234567890

Helvetica Neue - Medium

ABCDEFGHIJKLMNOPQRSTUVWXYZ abcdefghijklmnopqrstuvwxyz 1234567890

Helvetica Neue - Bold

ABCDEFGHIJKLMNOPQRSTUVWXYZ abcdefghijklmnopqrstuvwxyz 1234567890

Helvetica Neue - Condenced Bold

ABCDEFGHIJKLMNOPQRSTUVWXYZ abcdefghijklmnopqrstuvwxyz 1234567890

Helvetica Rounded LT STD - Bold

ABCDEFGHIJKLMNOPQRSTUVWXYZ abcdefghijklmnopqrstuvwxyz 1234567890

Brand Journey

The Brand Guidelines encompasses the use of Bharat BillPay brand during a consumers journey while making various recurring payments. The partners i.e. BBPOUs, Agent-Institutions etc. must incorporate the below steps across their Bharat BillPay enabled channels i.e. Mobile App/website/net-banking/retail points etc.

Stage-1. Use of B mnemonic at the entry of the channel wherever bill payment is being used. The Brand should be commensurate and prominent within the Partners/Stakeholders design construct.

Stage-2. Bharat BillPay logo (horizontal/vertical) must be used in the below steps

Section	Bharat BillPay Logo
Selection of any Biller-part of Bharat BillPay	Mandatory
Bill Fetch Screen	Mandatory
Bill Payment Screen	Mandatory
Transaction Status History	Mandatory
Complaint Management	Mandatory

Stage-3. Be-Assured logo must be used in the payment confirmation page and/or receipt page

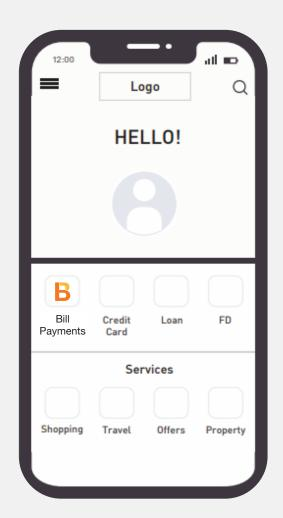
Section	Be-Assured logo
Payment Confirmation	Mandatory
Receipt (Digital and Physical)	Mandatory

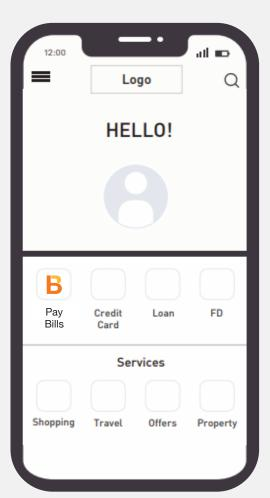
STAGE-1

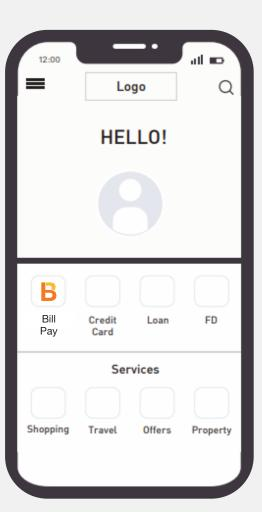
The B mnemonic must be used in the entry of app/website enabled with Bharat BillPay. The B mnemonic denotes that all recurring payments can be done with Bharat BillPay. All bill payments/recurring payment tab to use the B mnemonic

Mobile App

Usage of 'B' mnemonic on the entry of Mobile app/banking/wallet

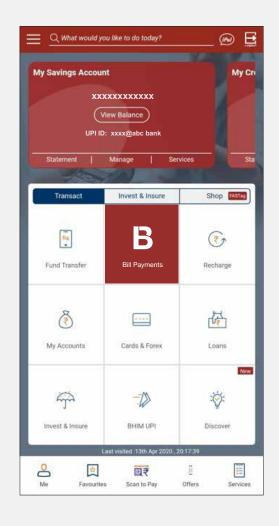




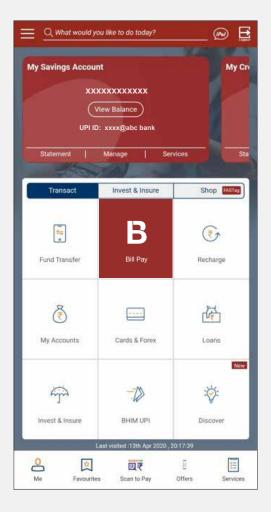


Mobile App

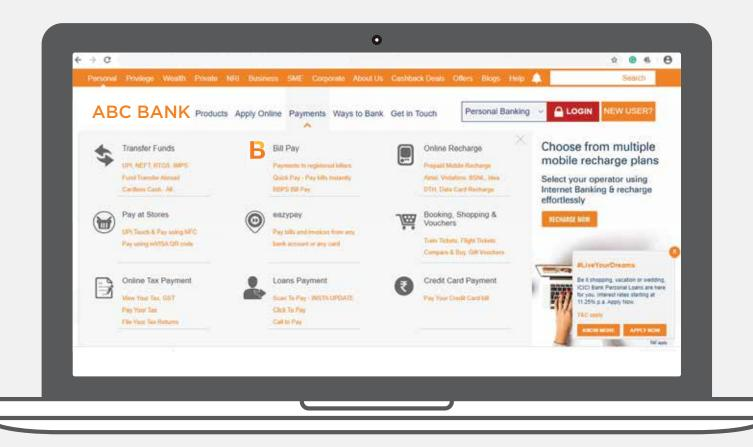
Usage of B mnemonic for mobile app/banking/wallet with a dark background



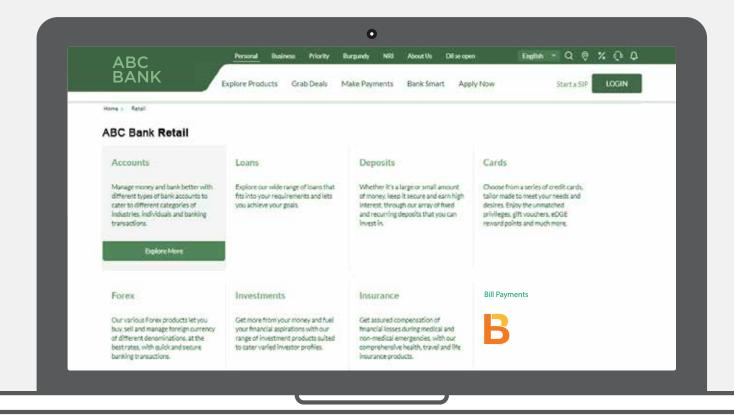




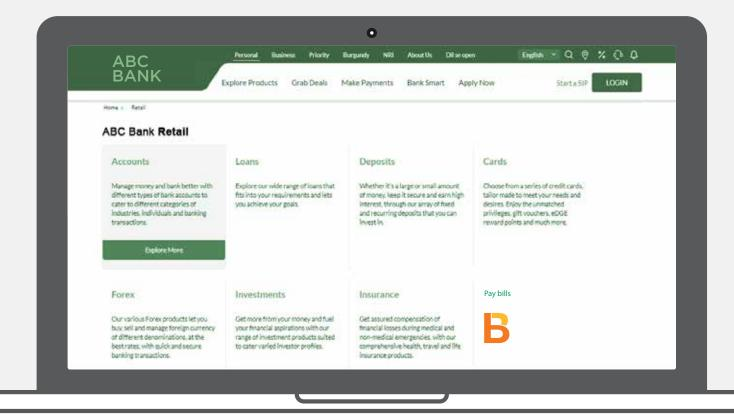
Usage of B mnemonic on website/net-banking in a dropdown page



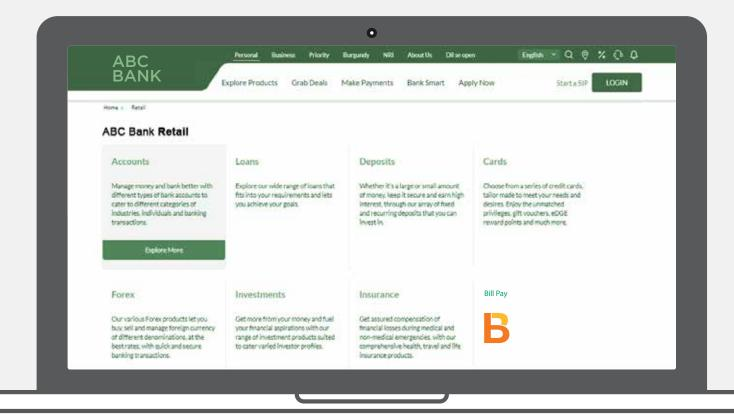
The B mnemonic in website/entry page



The B mnemonic in website/entry page




The B mnemonic in website/entry page



Improper Usage

Usage of the 'B' mnemonic should be as specified in the coming slide and it should be strictly adhered.

Here are some examples of how not to use the 'B' mnemonic.

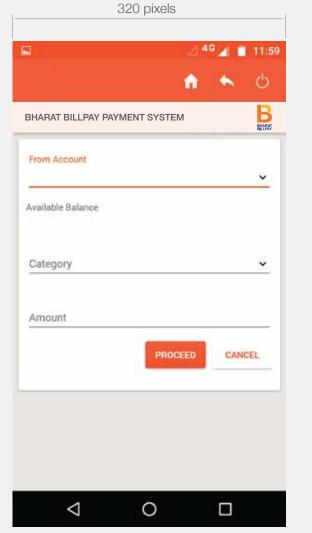


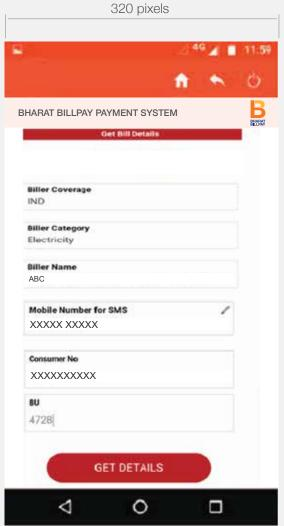
STAGE-2

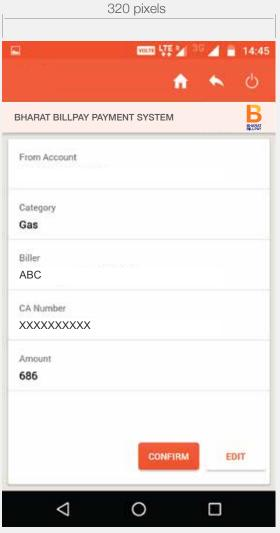
The Bharat BillPay Vertical logo to be used on selection of biller, bill fetch and bill payment screens. In the case stakeholders guidelines don't permit use of vertical logo, horizontal logo may be used

Mobile App landing page

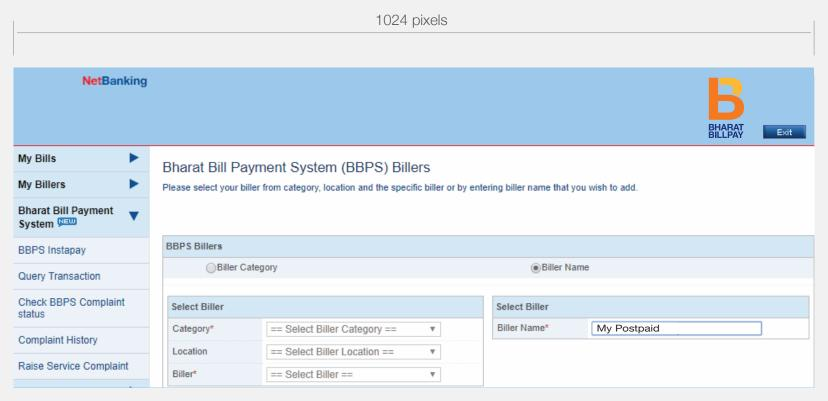
Bharat BillPay logo, when used on mobile app/wallet etc. should be present on the top right-hand corner of the page with optimum visibility



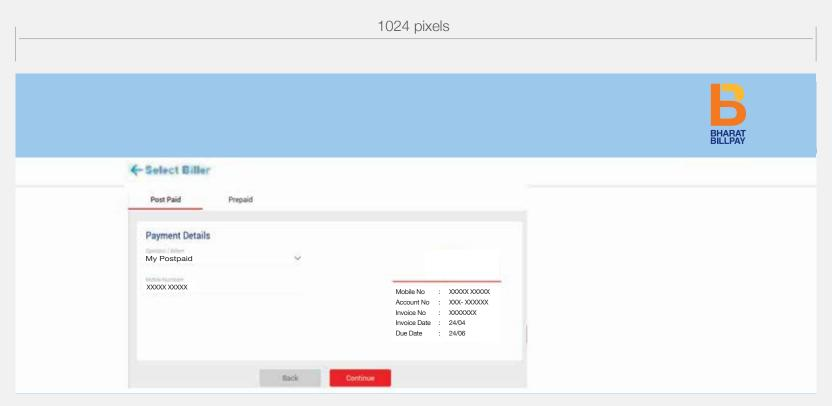




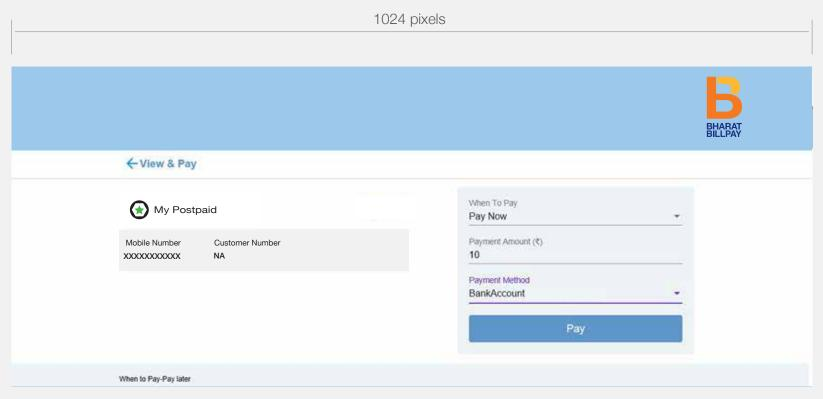
Selection of Biller Bill Fetch Bill Payment



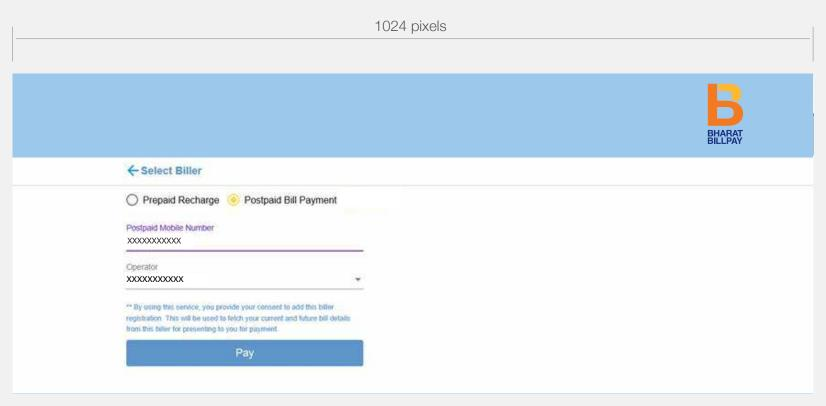
Selection of Biller



Bill Fetch



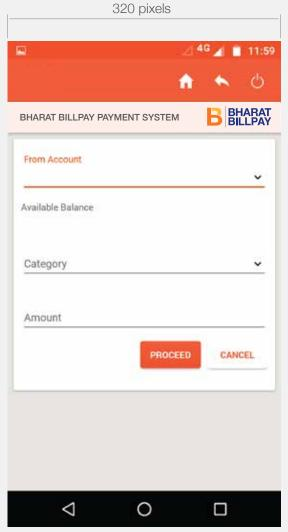
Bill Payment

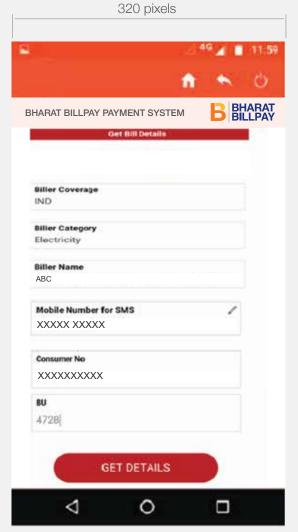


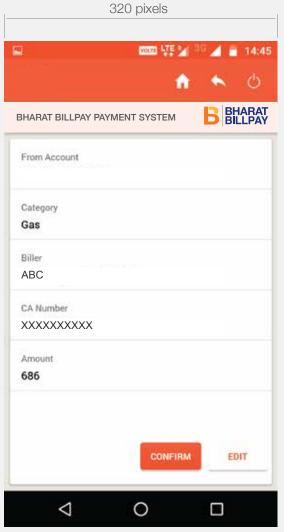
Bill Payment

Mobile App landing page

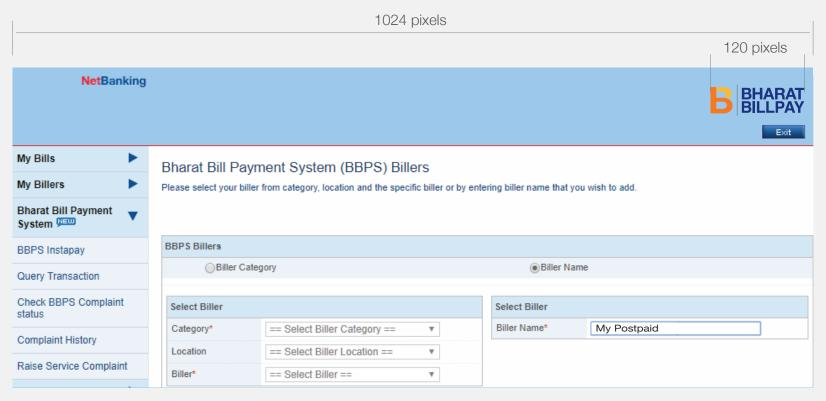
The Bharat BillPay logo, when used in a mobile app, should be present on the top right-hand corner of the page with optimum visibility.



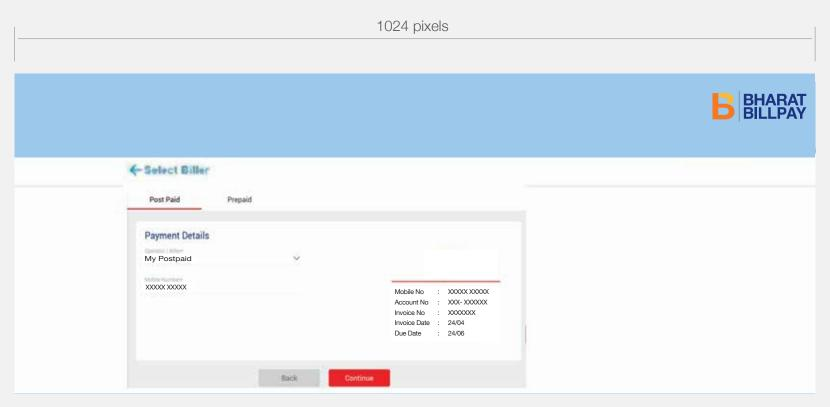




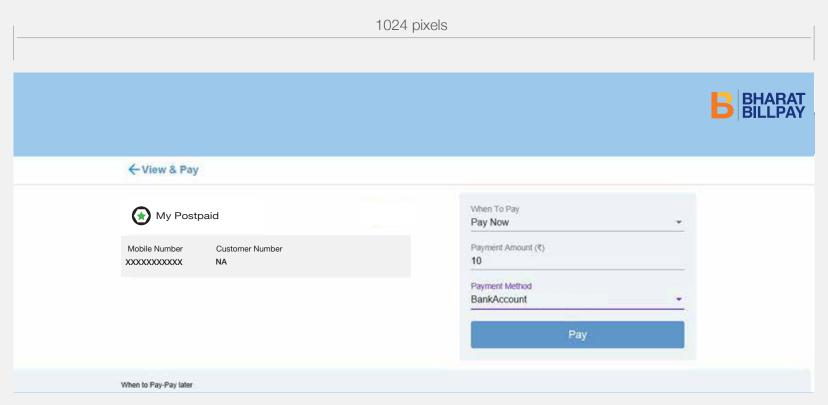
Selection of Biller Bill Fetch Bill Payment



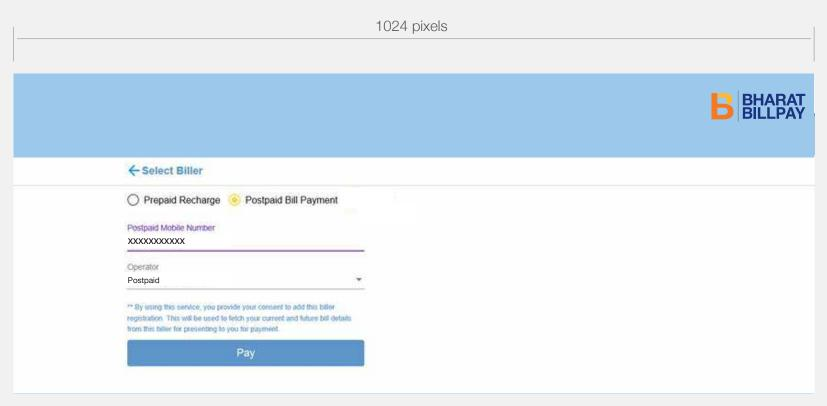
Selection of Biller



Bill Fetch



Bill Payment



Bill Payment

Improper Usage

The Bharat Billpay logo is designed for optimal visiblity, where the mnemonic and the font work in tandem when used in the form showed on the previous slide. But the examples given on this page show incorrect usage of the logo by editing the typeface, colour or placement of the unit.



Improper Usage

The Bharat Billpay logo is designed for optimal visiblity, where the mnemonic and the font work in tandem when used in the form showed on the previous slide. But the examples given on this page show incorrect usage of the logo by editing the typeface, colour or placement of the unit.

















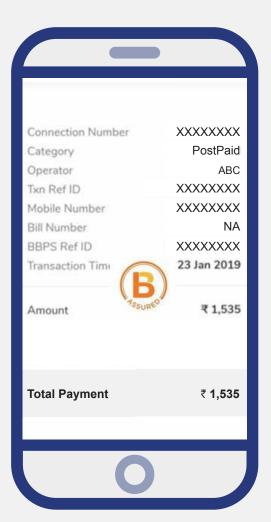


STAGE-3

The Be-assured logo must be used on successful bill payment receipt and confirmation page across all channels

Mobile Confirmation Page

B Assured logo will appear on the confirmation page in a white background.



Mobile Confirmation Page

B Assured logo will appear on the confirmation page in a white background.

320 pixels 4G 11:59 CONFIRMATION PAGE PAYMENT SUCCESSFUL 0 0

Online Recipt

B Assured logo, when used on an online receipt, should be present on the top left-hand corner of the receipt with optimum visibility.

NetBanking



BBPS - Payment Confirmation

Thank You. We have received your payment request. Please quote your Transaction Reference ID for any queries for the below payment.

Transaction Details	
Name of the biller	PostPaid
Mobile number	xxxxxxxx
Bill Number	xxxxxxxx
Bill Date (dd/mm/yyyy)	29/06/2017
Bill Due Date (dd/mm/yyyy)	29/06/2017
Transaction Ref ID	xxxxxxxx
Registered Mobile Number	XXXXXXXX
Payment Mode	Internet Banking
Payment Channel	Internet Banking (Logged In)
Bill Amount	10.00
Customer Convenience Fee	0.00
Total Amount	10.00
Transaction Date and Time	29/06/2017 23:17:03
Status	PAID

Print This Page

Make Another Payment

Receipt

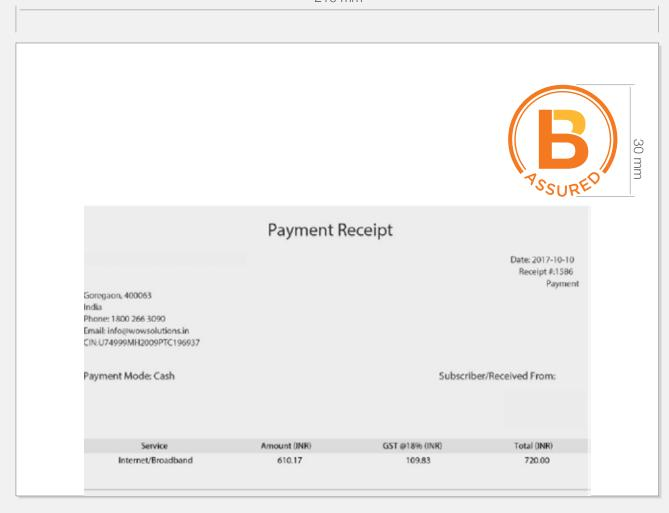
B Assured logo applicability on the receipt of online and offline.



Paper Receipt

B Assured logo, when used on a paper receipt, should be present on the top right-hand corner of the receipt with optimum visibility.

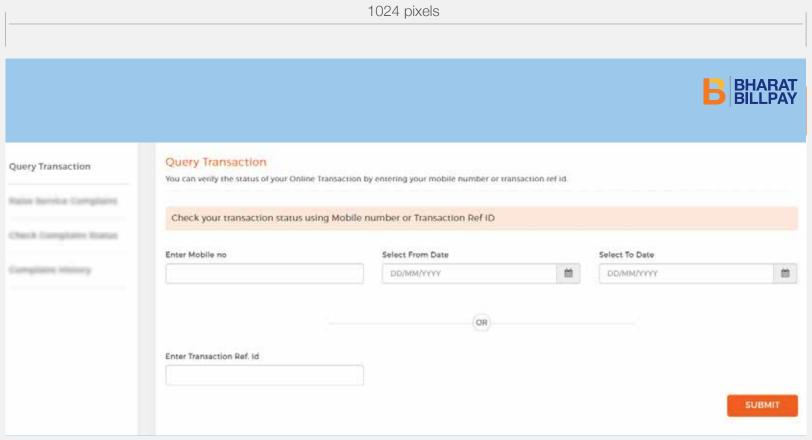
210 mm



OTHER SERVICES

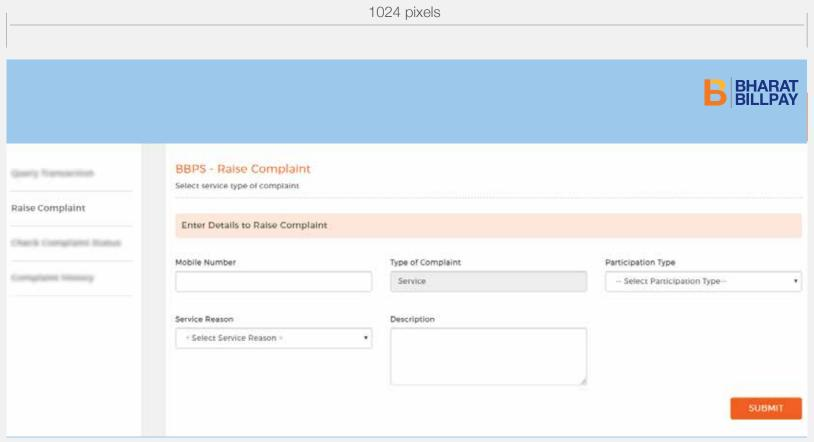
Font colour and font type for all the communication creative in press, digital, social media and electronic channels to be as per the brand guideline.

Bharat BillPay logo must be used while Transaction Status Query Screen on net-banking, app, website etc. and should be present on top right-hand corner of the page with optimum visibility



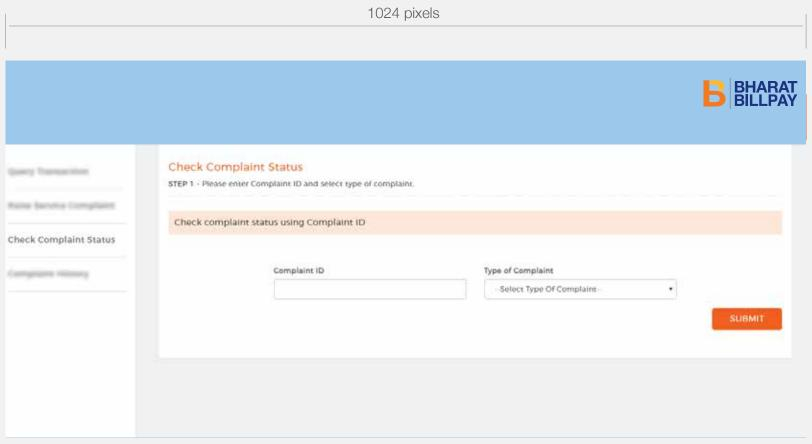
Transaction Query

Bharat BillPay logo must be used on lodge/raise Complaint screen on net-banking, app, website etc. and should be present on top right-hand corner of the page with optimum visibility



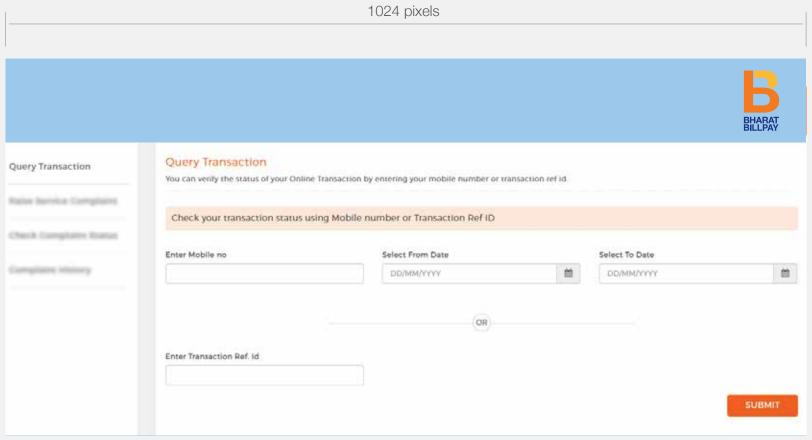
Raise Complaint

Bharat BillPay logo must be used on Complaint Status check screen on net-banking, app, website etc. and should be present on top right-hand corner of the page with optimum visibility



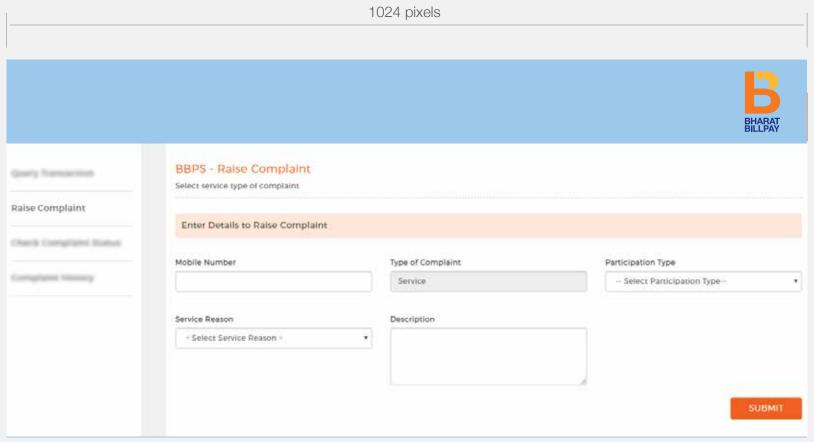
Complaint Status

Bharat BillPay logo must be used while Transaction Status Query Screen on net-banking, app, website etc. and should be present on top right-hand corner of the page with optimum visibility



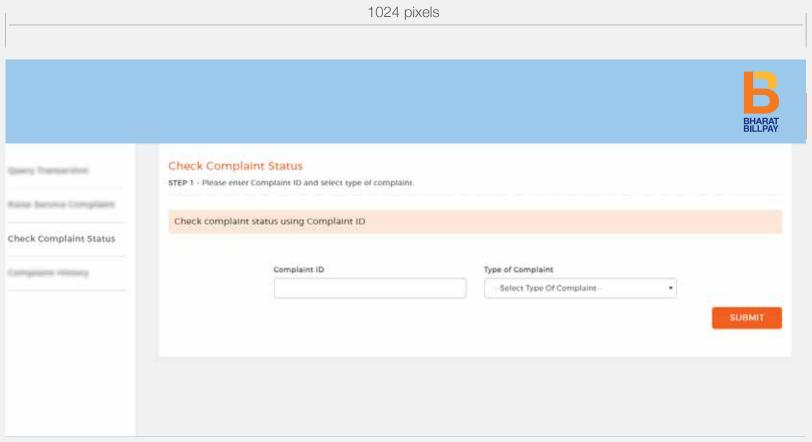
Transaction Query

Bharat BillPay logo must be used on lodge/raise Complaint screen on net-banking, app, website etc. and should be present on top right-hand corner of the page with optimum visibility



Raise Complaint

Bharat BillPay logo must be used on Complaint Status check screen on net-banking, app, website etc. and should be present on top right-hand corner of the page with optimum visibility



Complaint Status

PARTNER COLLATERAL

Font colour and font type for all the communication creative in press, digital, social media and electronic channels to be as per the brand guideline.

Poster

For any communication that involves Bharat BillPay and your brand, you can use this Poster option to deliver your message. The space on top is for you to use and Bharat BillPay logo at the bottom will be constant that should be followed.



In a 1:1 ratio, the entire Bharat BillPay logo, including the mnemonic, will be used.

Use in: MPOS, POS, Bill receipt, Outdoor



In a 1:2 ratio, the entire Bharat BillPay logo, including the mnemonic, will be used. Maintain equal spacing on top and right side of the logo. Use in: Internet/Website, Internet Banking, Outdoor



In a 1:3 ratio, the entire Bharat BillPay logo, including the mnemonic, will be used. Maintain equal spacing on top and right side of the logo. Use in: Internet/Website, Internet Banking, Outdoor



In a 3:4 ratio, the entire Bharat BillPay logo, including the mnemonic, will be used.

Use in: ATM, Agent Portal, Bank-branch Portal, Business Correspondent, Outdoor



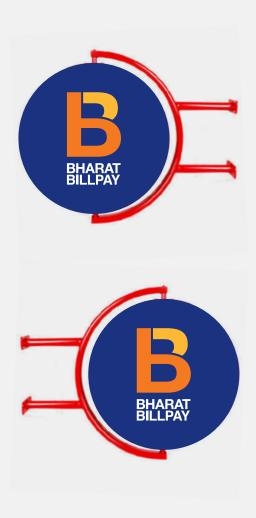
In a 2:1 ratio, the entire Bharat BillPay logo, including the mnemonic, will be used.

Use in: Mobile app, Mobile Banking, Kiosk, Outdoor



Flanges

To communicate to your customers that you accept bill payments via Bharat BillPay, you can use this Flange option. The flange has the Bharat BillPay logo indicating that you accept bill payments through Bharat BillPay.





Stickers

To communicate to the customers about using Bharat BillPay to make payments, you can use this Sticker option. The sticker has the Bharat BillPay logo indicating that Bharat BillPay is accepted by you.



For any communication that involves Bharat BillPay and your brand, you can use this Poster option to deliver your message. The space on top is for you to use while the yellow band and Bharat BillPay logo at the bottom are constants that should be followed. There is space provided for your logo within the yellow band.

17 inch

THIS IS DUMMY COPY

22 inch

Space for merchant logos

Connect with us: 🔽 👩 🛅 in

*T&C apply

4.5 inch

BHARAT BILLPAY

In a 1:1 ratio, the entire Bharat BillPay logo, including the mnemonic, will be used.

Use in: MPOS, POS, Bill Receipt, Outdoor



In a 1:2 ratio, the entire Bharat BillPay logo, including the mnemonic, will be used.

Use in: Internet/Website, Internet Banking, Outdoor



In a 1:3 ratio, the entire Bharat BillPay logo, including the mnemonic, will be used.

Use in: Internet/Website, Internet Banking, Outdoor



In a 3:4 ratio, the entire Bharat BillPay logo, including the mnemonic, will be used.

Use in: ATM, Agent Portal, Bank-branch Portal, Business Correspondent, Outdoor



In a 2:1 ratio, the entire Bharat BillPay logo, including the mnemonic, will be used.

Use in: Mobile app, Mobile Banking, Kiosk, Outdoor



THANK YOU